

Type 700Precision Air Pressure Regulator

For applications that require accurate pressure control

The Type 700 is designed to provide high flow capacity and accurate process control. A poppet valve balanced by a rolling diaphragm insures a constant output pressure even during wide supply pressure variations. Stability of regulated pressure is maintained under varying flow conditions through the use of an aspirator tube which adjusts the air supply in accordance with the flow velocity.

Features

- 1/4", 3/8", 1/2" NPT/BSP Porting
- High Flow Capacity
 Allows flows up to 80 scfm (2,264 NI/min)
- Sensitive

Senses output pressure deviations to within 1/8 inch water column pressure

Stable Output

Dampening action of aspirator tube makes this regulator insensitive to changes in flow

On-line Maintenance

Can be serviced without removal from air line

Specifications

Flow Capacity	See performance curves	
Exhaust Capacity	4 scfm (120 Nl/min) [downstream pressure 5 psi (.35 BAR) above set pressure]	
Sensitivity	1/8" (3.2 mm) water	
Effect of Supply Pressure Variation on Output	Less than 0.1 psi (.007 BAR) for 100 psi (6.7 BAR) change	
Air Consumption, Maximum	Steady State: From 1.0 to 12.5 scfh (30 to 375 Nl/hr), depending on output pressure range	
Supply Pressure	250 psig (17.5 BAR) Maximum	
Operating Temperature	-40°F to 160°F (-40°C to 71°C)	
Weight	1 lb, 10 oz (.74 kg)	
Mounting	Pipe, panel, or bracket	
Port Sizes	1/4", 3/8" or 1/2" NPT/BSP	
Output Pressure Ranges	0-2 psi (0-0.15 BAR), 0-15 psi (0-1.0 BAR) 0-30 psi (0-2.0 BAR), 0-60 psi (0-4.0 BAR) 0-150 psi (0-10 BAR)	

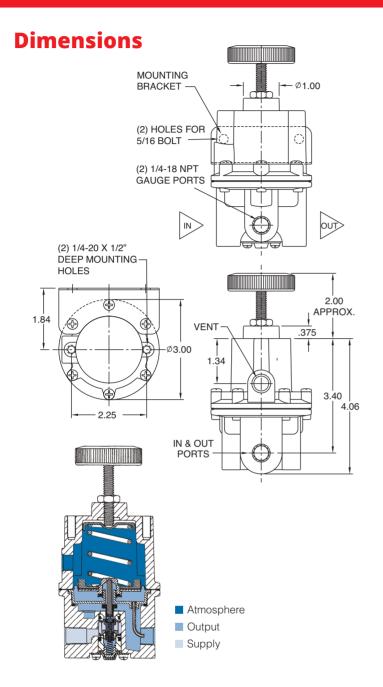
Materials of Construction

Body	Diecast aluminum alloy	
Internal Components	Stainless steel, brass, plated steel, acetal	
Diaphragm	Buna-N elastomer, polyester fabric	
Knob	Phenolic plastic	




Acutual size

Type 700 Precision Air Pressure Regulator



Warranty ControlAir LLC products are warranted to be free from defects in materials and workmanship for a period of eighteen months from the date of sale, provided said products are used according to ControlAir LLC recommended usages. ControlAir LLC's liability is limited to the repair, purchase price refund, or replacement in kind, at ControlAir LLC's sole option, of any products proved defective. ControlAir LLC reserves the right to discontinue manufacture of any products or change products materials, designs or specifications without notice. Note: ControlAir does not assume responsibility for the selection, use, or maintenance of any product. Responsibility for the proper selection, use, and maintenance of any ControlAir product remains solely with the purchaser and end user. Drawing downloads available at www.controlair.com

Ordering Use this coding system to order



Accessories

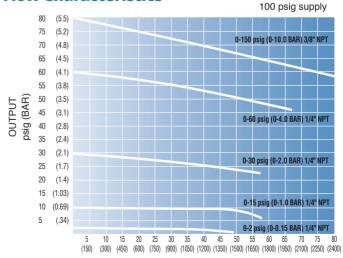
Mounting Bracket (zinc plated steel): P/N 446-707-025

X ATEX 2014/34/EU

Gauges: 1/4" NPT back mount, 2" face, dual scale

Range PSI (BAR)	Part Number
0-15 (0-1.0)	446725-003
0-30 (0-2.0)	446-725-004
0-60 (0-4.0)	446-725-001
0-160 (0-11)	446-725-002

Flow Characteristics



FLOW, scfm (NI/min)

