



PRODUCT CONFIGURATION

PRODUCT IDENTIFIER 1

OM = Oval Gear Meter

METER SIZE 2

- **080** = 3 inch (80mm), 10-200 GPM (35-750 L/min)
- **080E** = 3 inch Extended Flow (80mm), 13-260 GPM (50-1000 L/min)
- **100** = 4 inch (100mm), 20-400 GPM (75-1500 L/min)
- **100E** = 4 inch Extended Flow (100mm), 40-660 GPM (150-2500 L/min) (Only available with Aluminum Rotors)

BODY MATERIAL 3

- $\mathbf{A} = Aluminum$
- E = Extended flow Aluminum version
- S = 316L Stainless Steel (0M080 only)

ROTOR MATERIAL / BEARING TYPE

- OO = PPS (not available for 300°F (150°C)) / No bearing
- 10 = Keishi cut PPS (for high viscosity liquids) (not available for 300°F (150°C)) / No bearing
- 44 = Aluminum/Hardened Steel Roller (100E only)
- **51** = Stainless Steel / Carbon Ceramic (080 only)
- 71 = Keishi cut Stainless Steel rotors (for high viscosity liquids) / Carbon Ceramic (080 only)

O-RING MATERIAL 5

- $\mathbf{1} = \mathsf{FKM} \text{ (Viton}^{\mathsf{TM}} \text{) } -5^{\circ} \overline{\mathsf{F}} \text{ minimum (-15^{\circ} C)}$
- 3 = PTFE encapsulated FKM (Viton[™]) (included KALREZ shaft seals) 5° F minimum (-15° C)
- 4 = Buna-N (Nitrile), -40° F minimum (-40° C)

MAXIMUM TEMPERATURE LIMIT 6

- **-2** = 250° F (120° C) max.
- -3 = 300° F (150° C) max. (OM080 only) (Hall Effect output only)
- $-5 = 250^{\circ} F (120^{\circ} C) max.$ (includes integral cooling fin)
- -8 = 176° F (80° C) max. (meters with integral instruments)

PROCESS CONNECTIONS 7

- $\mathbf{0} = \mathsf{No} \mathsf{fittings}$
- $\mathbf{1} = BSPP$ (G) female threaded (ISO 228)
- $\mathbf{2} = \mathsf{NPT}$ female threaded
- 4 = ANSI-150 RF Flanged
- 6 = PN16 DIN Flanged

CABLE ENTRIES 8

- **1** = M20 x 1.5 mm
- **2** = 1/2 in. NPT

OM SERIES LARGE CAPACITY (OVAL GEAR METERS)


The **FLOMEC® OM Large Capacity Oval Gear Meters** have fitting sizes of 3 inches and 4 inches, and handle volumetric flow measurement of clean liquids used in a wide range of applications.

FEATURES / BENEFITS

- High accuracy and repeatability, direct volumetric reading
- · Measures high and low viscosity liquids
- Quadrature pulse output option and bi-directional flow
- Optional Exd I/IIB approval (ATEX, IECEx)
- No requirement for flow conditioning (straight pipe runs)
- · Only two moving parts

INTEGRAL OPTIONS 9

- ____ = Combination Reed Switch and Hall Effect Sensor
- SS = Stainless Steel terminal cover
- **RS** = Reed Switch only to suit Intrinsically safe installations
- E1 = Explosion proof Exd IIB T3...T6 (aluminum & stainless meters) [IECEx & ATEX approved]
- E2 = Explosion proof Exd I/IIB T3...T6 (stainless meters only) [IECEx & ATEX mines approved]
- **QP** = Quadrature pulse (2 NPN phased outputs)
- **QPN** = Quadrature pulse (2 NPN phased outputs) with Australian NMI & NZ approval for trade sale
- Q1 = Explosion proof Exd (with quadrature pulse) [IECEx & ATEX approved]
- **Q1N** = Explosion proof Exd (IECEx & ATEX) with Quadrature pulse with Australian NMI & NZ approval for trade sale
- R3 = Intrinsically safe RT12 with all outputs (GRN housing) [IECEx & ATEX approved]*#
- **R3G** = RT12 Intrinsically Safe rate totalizer with all outputs (GRN Housing) [IECEx & ATEX approved] (with gallons calibration)*#
- **R4** = RT40 rate totalizer with backlit large digit LCD [scalable pulse output, backlight]*#
- **R4G** = RT40 rate totalizer with backlit large digit LCD (Alloy housings with facia) (with gallons calibration)*#
- R5 = RT14 backlit rate totalizer with all outputs (GRN Housing)*#
- **R5G** = RT14 backlit rate totalizer with all outputs (GRN Housing) (with gallons calibration)*#
- F18 = F018 backlit rate/tot. pulse out, 4-20mA, 10 pt lin, HART#
- F19 = F018 Intrinisic Safe, backlit rate/tot. pulse out, 4-20mA, 10 pt lin, HART [IECEx & ATEX approved]#
- F31 = Intrinsically safe F130 2 stage batch controller [IECEx & ATEX approved]#



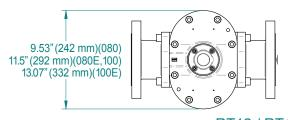
*Temp code 5 required for integral instruments between 176°F (80°C) & 250°F (120°C) #Temp code 8 required for integral instruments below 176°F (80°C)

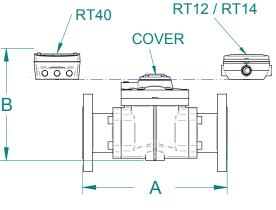
SPECIFICATIONS

	OM080 OM080E		OM100	OM100E	
Nominal Size:	3" (80 mm)	3" (80 mm)	4"(100 mm)	4"(100 mm)	
Nominal Flow* Range @ 3cP:	10-200 GPM	13-260 GPM	20-400 GPM	40-600 GPM	
	35-750 L/min	50-1000 L/min	75-1500 L/min	150-2500 L/min	
Accuracy:	±0.5% of reading (±0.2% of reading with optional RT14)				
Repeatability:	Typically \pm 0.03% of reading				
Temperature Range:	-40°F - +300°F (-40°C - +150°C)				
Max. Pressure (Aluminum):	175 psi (12 bar)	175 psi (12 bar)	145 psi (10 bar)	145 psi (10 bar)	
Max. Pressure (Stainless Steel):	175 psi (12 bar)	n/a	n/a	n/a	
Protection Class:	IP66/67 (NEMA 4X) Optional EXd I/IIB T3T6, integral ancillaries can be supplied I.S. (Intrinsically Safe)				
Recommended Filtration:	40 Mesh (400 µm)				

	OM080 OM080E		OM100	OM100E	
Electrical:					
Output Pulse Resolution:	Pulses / gallon (Pulses / L) - Nominal				
Reed Switch:	10.0 (2.65)	5.68 (1.55)	4.15 (1.10)	2.1 (0.56)	
Hall Effect:	40.5 (10.7)	22.7 (6.00)	16.6 (4.40)	8.5 (2.24)	
QP Quadrature Hall Effect:	20.0 (5.33)	11.4 (3.00)	8.3 (2.20)	4.24 (1.12)	
Read Switch Output:	30V (dc) x 200 mA max. (maximum thermal shock 18° F [10° C] / minute)				
Hall Effect Output:	3 wire open collector. 5-24V (dc) max., 20 mA max.				
Optional Outputs:	4-20 mA, scaled pulse, quadrature pulse, flow alarms or two stage batch control				

*Maximum flow is to be reduced as viscosity increases, see flow de-rating guide. Max recommended pressure drop is 14.5 psi (1 bar).





DIMENSIONS

All dimensions are ± .079" (±2 mm)

MODULAR FITTING	А				
	OM080	OM080E	OM0100	OM0100E	
Flanged	13.9"	15.0"	15.3"	16.3"	
	(354 mm)	(382 mm)	(388 mm)	(414 mm)	
Threaded	10.5"	11.6"	11.6"	12.6"	
	(266 mm)	(294 mm)	(294 mm)	(320 mm)	

CONFIGURATION	В				
	OM080A	OM080S	OM080E	OM0100	OM0100E
RT12 / RT14 GRN	10.2"	10.1"	10.9"	12.7"	15.7"
HOUSING	(260 mm)	(257 mm)	(277 mm)	(322 mm)	(399 mm)
RT40	10.3"	10.2"	11.0"	12.8"	15.9"
	(264 mm)	(260 mm)	(281 mm)	(326 mm)	(403 mm)
COVER	8.4"	8.1"	9.0"	10.7"	13.9"
	(213 mm)	(206 mm)	(229 mm)	(274 mm)	(352 mm)

APPLICATIONS

• Oils

- Fuel
- Diesel •
- Truck Metering
- Bunker C Fuel Oil
- Chemical Additive Injection
- Batching •
- Molasses

APPROVALS







- Clean Fluids Oil-Based Paints
- Industrial Fluids
- Chemical Feed Lines

Service & Warranty: For technical assistance, warranty replacement or repair contact your FLOMEC® or GPI® distributor: In North or South America: 888-996-3837 / FLOMEC.net Outside North or South America: +61 2 9540 4433 / FLOMEC.net

Wichita / Sydney GREAT PLAINS INDUSTRIES